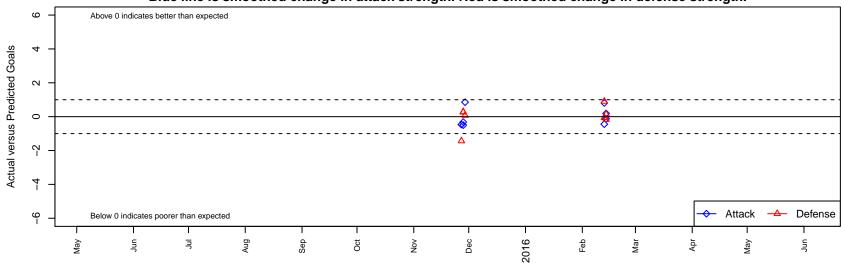
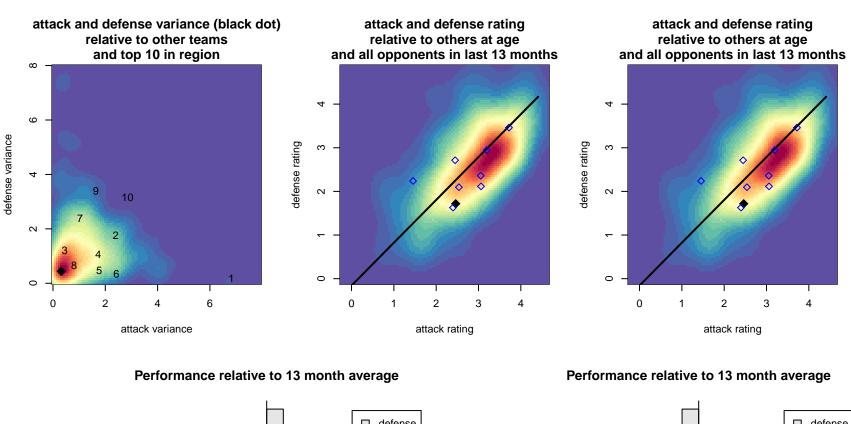
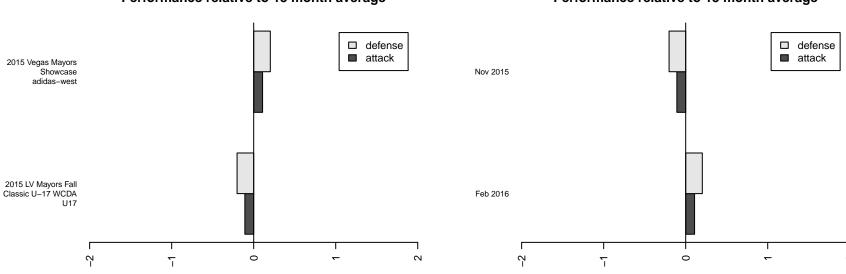
Downtown LVSC 99 Academy B98

Las Vegas, NV B98 total strength=1403 attack=11.72 defense=5.57 alt names used: DOWNTOWN LVSC 99 ACADEMY (NV) DOWNTOWN LVSC99 ACADEMY Venues played: 2015 LV Mayors Fall Classic U-17 WCDA U17 2015 Vegas Mayors Showcase adidas-west

Downtown LVSC 99 Academy B98 Dots are actual minus expected GF (blue circles) and GA (red triangles). Blue line is smoothed change in attack strength. Red is smoothed change in defense strength.

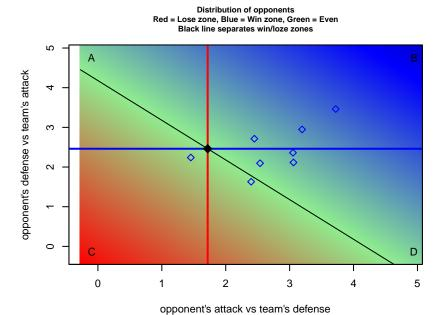






average number of goals per game relative to expected

average number of goals per game relative to expected



olot. A=Neither has attack advantage, B=Opponent has both attack and defense advantage, C=Opponent has both attack and defense disadvantage, D=Both have

date	home		away		venue	pred.home	pred.away
2016-02-14	Chicago Fire Juniors Elite B98	4	Downtown LVSC 99 Academy B98	1	2015 Vegas Mayors Showcase adidas-west	3.83	1.12
2016-02-14	Downtown LVSC 99 Academy B98	1	Sparta United 99 Premier B98	2	2015 Vegas Mayors Showcase adidas-west	0.81	2.14
2016-02-13	Escuela Internacional de Futbol B98	1	Downtown LVSC 99 Academy B98	3	2015 Vegas Mayors Showcase adidas-west	1.90	2.19
2016-02-13	Downtown LVSC 99 Academy B98	1	USA 99 United FC B98	4	2015 Vegas Mayors Showcase adidas-west	1.44	3.94
2015-11-29	Arsenal Colorado Gold B98	1	Downtown LVSC 99 Academy B98	2	2015 LV Mayors Fall Classic U-17 WCDA U1	1.07	1.14
2015–11–28	Central California Aztecs B98	4	Downtown LVSC 99 Academy B98	0	2015 LV Mayors Fall Classic U-17 WCDA U1	4.29	0.50
2015–11–28	Downtown LVSC 99 Academy B98	0	Idaho Rush Premier B98	7	2015 LV Mayors Fall Classic U-17 WCDA U1	0.32	7.26
2015–11–27	Colorado Storm 99 South Yellow B98	4	Downtown LVSC 99 Academy B98	1	2015 LV Mayors Fall Classic U-17 WCDA U1	2.56	1.47